MAST Training: Job Aid Create or Manage a Facility



Objective

To provide facility managers with steps on how to create and manage facility objects.



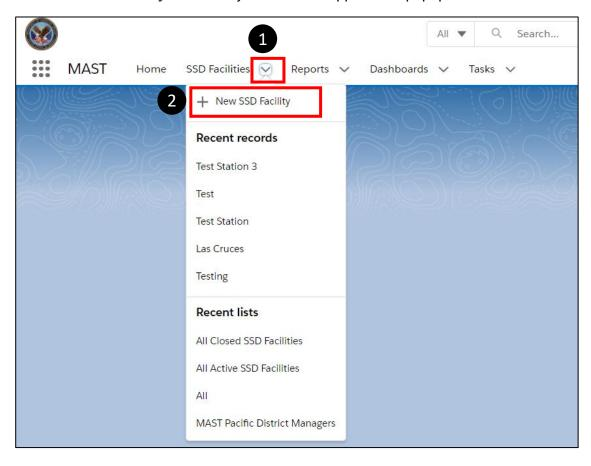
Audience

User: Facility Managers

Instructions

Pre-Step: Access the MAST Homepage via https://va.my.salesforce.com/

- 1. Click on the dropdown arrow next to the SSD Facilities tab.
- 2. Select New SSD Facility. The facility form should appear in a popup.





MAST Training: Job Aid Create or Manage a Facility

3. Enter in all the required fields (these are marked with a red asterisk)

Note: Facility Name should start with the 3-digit station number, followed by the station name (i.e. "346-Seattle RO", "346-Lakewood Outbased Office")

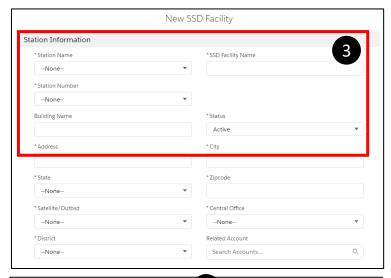
- **4. Fill** out any additional optional fields.
 - a. VSO/Union: Enter in the appropriate information in this free text field for name of union.
 - Ann Lease w/Ops: Enter in details in this free text field.
 - c. Ann TI & Other: Enter in details in this free text filed.

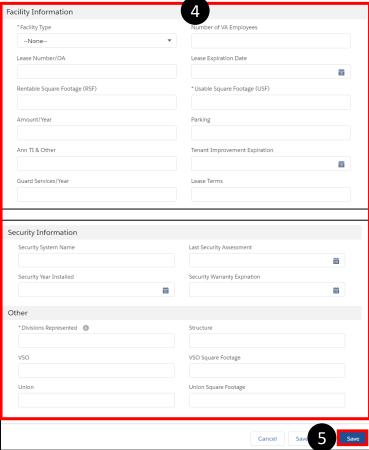
Note: Optional fields are not required to create or maintain a facility object.

5. Click Save to create your new facility.

Post-Step: There are 2 potential post steps.

- (1) Select "All" from the SSD Facility tab dropdown to view your new facility.
- (2) Create facility POCs (Covered in the Create a Facility POC job aid).





✓ You have completed creating/managing a facility!

